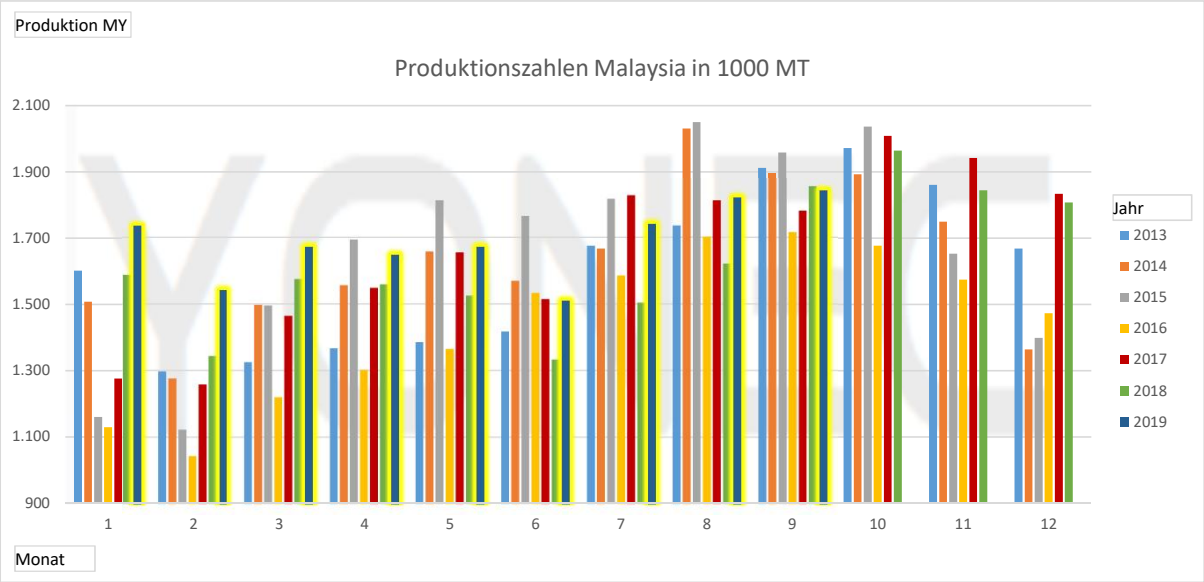
Produktion MY
Produktionszahlen Malaysia in 1000 MT
2.100
1.900
1.700
1.500
1.300
1.100
900
1
2
3
4
5
6
7
8
9
10
11
12
Jahr
2013
2014
2015
2016
2017
2018
2019
Monat

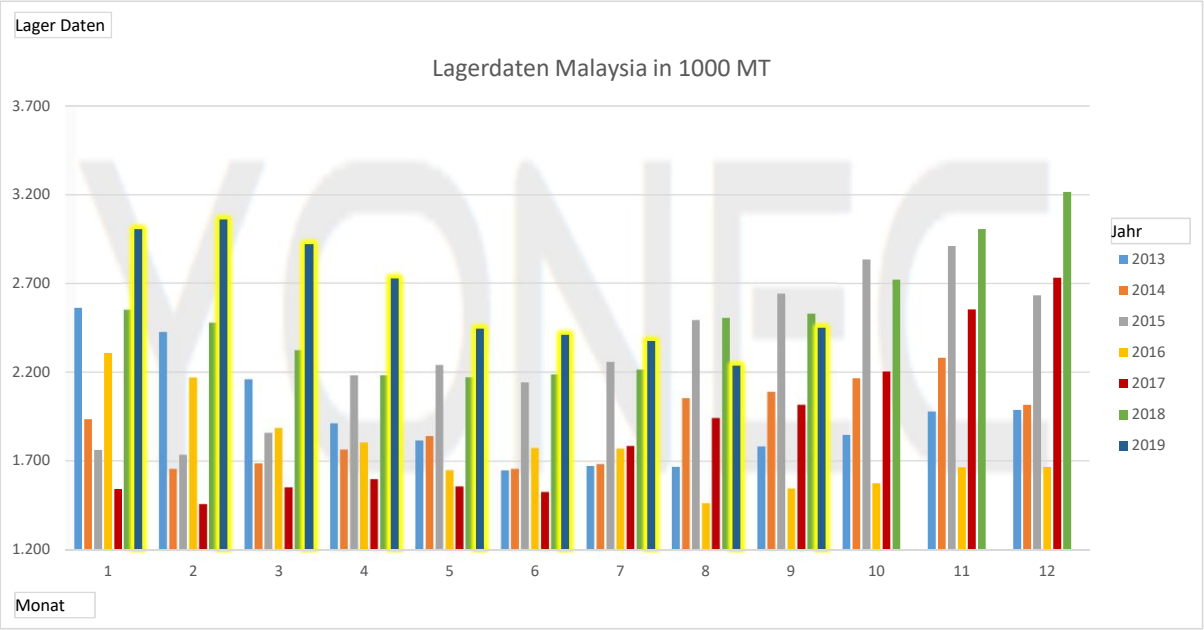
Lager Daten
Lagerdaten Malaysia in 1000 MT
3.700
3.200
2.700
2.200
1.700
1.200
1
2
3
4
5
6
7
8
9
10
11
12
Jahr
2013
2014
2015
2016
2017
2018
2019
Monat

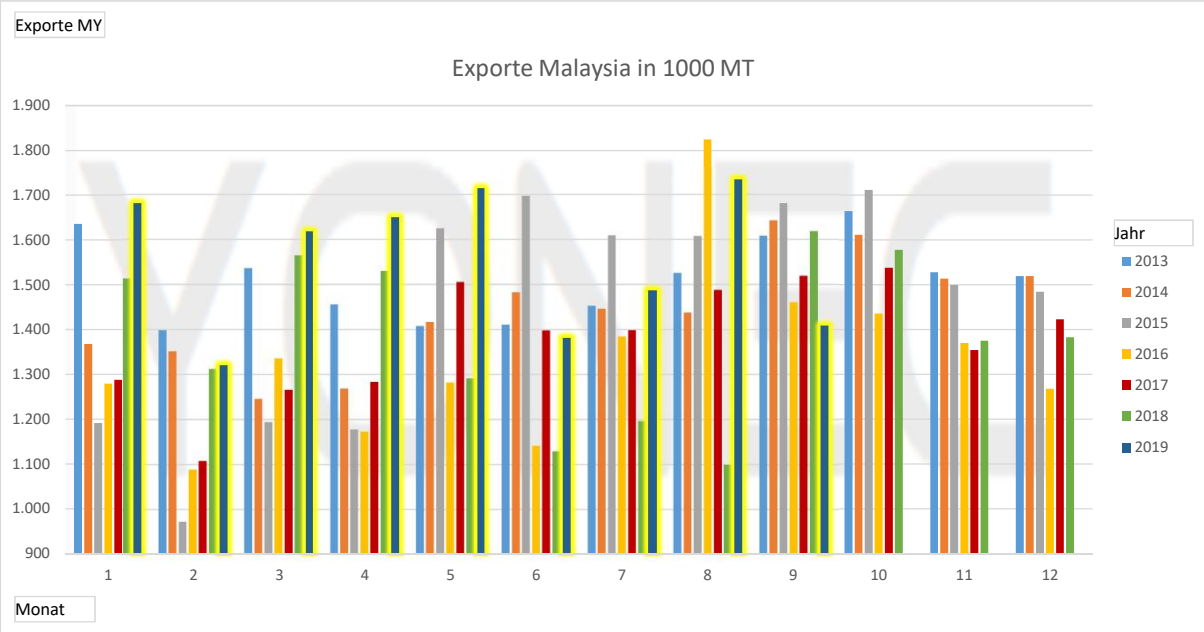
Exporte MY
Exporte Malaysia in 1000 MT
1.900
1.800
1.700
1.600
1.500
1.400
1.300
1.200
1.100
1.000
900
1
2
3
4
5
6
7
8
9
10
11
12
Jahr
2013
2014
2015
2016
2017
2018
2019
Monat